

TOLERANCES ON DIMENSIONS, UNLESS OTHERWISE NOTED ARE: SAWED, SHEARED AND GAS CUT EDGES (± 0.030") DRILLED AND GAS CUT HOLES (± 0.030") - NO CONING OF HOLES LASER CUT EDGES AND HOLES (± 0.010") - NO CONING OF HOLES BENDS ARE ± 1/2 DEGREE

ALL OTHER MACHINING (± 0.030") ALL OTHER ASSEMBLY (± 0.060")

PROPRIETARY NOTE:
THE DATA AND TECHNIQUES CONTAINED IN THIS DRAWING ARE PROPRIETARY INFORMATION OF VALMONT
INDUSTRIES AND CONSIDERED A TRADE SECRET. ANY USE OR DISCLOSURE WITHOUT THE CONSENT OF
VALMONT INDUSTRIES IS STRICTLY PROHIBITED.

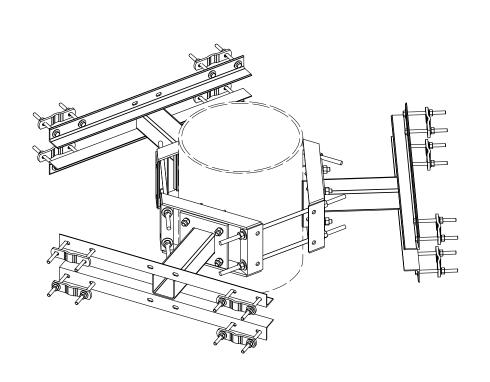
MONOPOLE ASSEMBLY

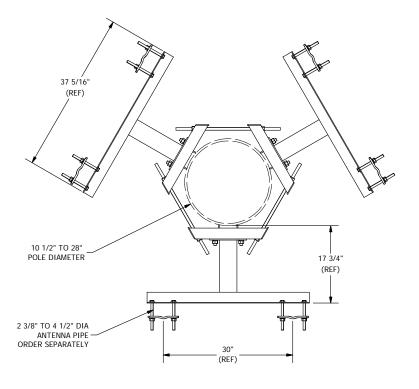


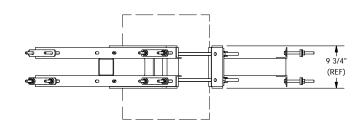
Engineering Support Team:

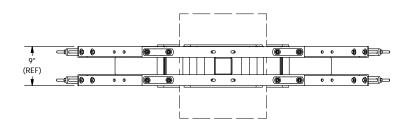
Atlanta, GA Los Angeles, CA Plymouth, IN Salem, OR Dallas, TX

CPD NO. 4924			DRAWN BY KC8 5/22/2012	ENG. APPROVAL	PART NO. MP-LSM	-
	CLASS 81	SUB 01	CUSTOMER	CEK 8/17/2012	MP-LSM	_









TOLERANCE NOTES	DESC	CRIPTIO	N
TOLERANCES ON DIMENSIONS, UNLESS OTHERWISE NOTED ARE: SAWED, SHEARED AND GAS CUT EDGES (± 0.030") DRILLED AND GAS CUT HOLES (± 0.030") - NO CONING OF HOLES LASER CUT EDGES AND HOLES (± 0.010") - NO CONING OF HOLES BENDS ARE ± 1/2 DEGREE			
ALL OTHER MACHINING (± 0.030") ALL OTHER ASSEMBLY (± 0.060")	CPD No.	-	K
PROPRIETARY NOTE:	CLASS	SUB	DI

ANGLE STANDOFF ARM MONOPOLE ASSEMBLY

SI PE	IE O		
A volm	ont B	• ·	

Engineering Support Team: Los Angeles, CA 1-888-753-7446 Salem, OR Dallas, TX

T C	CPD NO.		DRAWN BY		ENG. APPROVAL		PART NO.	****		2
	49	24	KC8	5/22/2012				MP-LSM		0
_ c	CLASS	SUB	DRAWING	USAGE	CHECKED	BY	DWG. NO.	140 1 014		П
"	81	01	cus	TOMER	CEK	8/17/2012		MP-LSM		2